

Ablum

www.blum.com



Contents

- 04 Technology
- 06 Design
- 08 Colour
- 10 Range
- 12 Assembly and manufacturing
- 14 SERVICES
- 16 Applications
- 40 Ordering and planning information
- 76 moving ideas

Proven a million times over – TANDEMBOX cabinet profile

All TANDEMBOX antaro applications are based on the tried and tested TANDEMBOX cabinet profile. Its feather-light glide has impressed users for decades. Low-friction cylindrical nylon rollers are designed to withstand loads of 30 and 65 kg and deliver top quality motion for the lifetime of the furniture. This promise is guaranteed by rigorous quality controls that go beyond legal requirements and international standards.

Opening and closing ease

Motion technologies by Blum ensure top quality motion and ease of use day in, day out. Be it mechanical or electrical – drawers and pull-outs equipped with Blum motion support systems seem to open and close by themselves.



mechanical soft close





electrical

opening & soft close





mechanical

opening & soft close






Timeless – Rectangular design

TANDEMBOX antaro is characterised by its clear-cut design and rectangular gallery. This means you can carry minimalist design through to pull-outs and drawer sides.



The minimalist design of TANDEMBOX antaro is based on clean lines and style





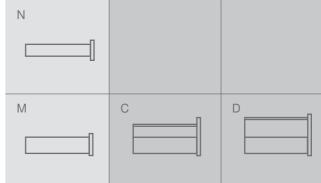
TANDEMBOX antaro gives you an entire range of pull-outs and drawers to choose from. Be it in the kitchen, bathroom or living area – TANDEMBOX antaro offers the right solution for any application.

Drawer sides also come in different heights, making it easy to turn customers' wishes into reality.

Nominal lengths	270 – 650 mm
Cabinet widths	275 – 1200 mm
	N (68.5 mm)
Drawer side heights	M (83.6 mm)

Basic components

Drawer side height | Back height



Fast and straightforward – Assembly devices

Our goal is to provide you with the best possible service. This includes support with the manufacture of our products.

Practical assembly devices tailored to your production requirements optimise the assembly of Blum box systems. This also applies to smaller production runs.



You will find our assembly devices here: www.blum/iigs

With BOXFIX plus, TANDEMBOX antaro components are pneumatically clamped and then screwed together quickly and efficiently. Easy setup and pre-set stops save time and improve assembly quality. BOXFIX plus will be available in 2023. blum

Simple and tool free – Assembly



Thanks to tried and tested INSERTA technology, the gallery and front can be assembled without tools.



The gallery rail can be quickly clipped onto the back.



Simple tilt adjustment allows you to align gaps in no time.



Creating TANDEMBOX antaro couldn't be easier!



Watch assembly video: www.blum.com/172HZ0

Useful and available 24/7 – Our services

Good services are there when you need them. As a trusted partner, we not only offer practical assembly devices but also provide services tailored to your production needs. Let us help you transform your ideas into fine furniture.



Marketing

Concept and planning, quotation

Design

Ordering

Manufacturing

Delivery and installation

After sales service

Marketing Media Library

Use our high-resolution images, videos and brochures for your promotion campaigns and gain inspiration – completely free of charge and around the clock.

Product and Cabinet Configurator

Plan, configure and save your projects online with ease – with our free Product and Cabinet Configurator. Create up-to-date parts lists for your offers to customers.

CAD/CAM Data Service

Our CAD/CAM Data Service provides comprehensive data for your software. You will find an overview of our interface partners on our homepage.

Distributor interface

Transfer the parts list produced by our Product and Cabinet Configurator directly to the online shops of selected distributors and simply save your projects under "My projects".

MINIPRESS with EASYSTICK

Our configurators provide you with production drawings or the BXF format so that you can transfer your planning results to MINIPRESS with EASYSTICK. We also offer templates and assembly devices to support you with manufacturing.


EASY ASSEMBLY app

Use our EASY ASSEMBLY app to install and adjust our fittings quickly and efficiently. The app contains assembly instructions and videos for all our products.

Personal consultation

We provide personal after-sale support. Your contact at Blum will be happy to answer any questions you might have about our products and services.







Organisation and visibility – Inner dividing system

ORGA-LINE

The high-quality inner dividing system works wonders on the interiors of drawers and high fronted pull-outs. Whether chopping boards, cutlery, bottles or pots and pans, all items are held securely and immediately to hand. Give yourself clear visibility and tailor your storage space to your needs.



Our range at a glance: www.blum.com/orgaline1

























Extra storage – One system, multiple solutions

TANDEMBOX antaro allows you to implement clever cabinet solutions that provide practical storage space. SPACE STEP, for example, creates additional storage in the cabinet plinth and makes it easier to reach items in wall cabinets. SPACE TWIN and the U-shaped sink pull-out make full use of every inch of space available. And the SPACE TOWER larder unit provides ample space and easy accessibility to all storage items.





SPACE TOWER – Larder unit

The ultimate solution for larder units: ample storage space, inner pull-outs that can be tailored to your storage space needs and access to items from all three sides. This is the convenient and ergonomic way to store provisions. Thanks to full extension, you have easy access to all contents from the left, right and even from the front.



Inner pull-out height C



Inner pull-out height D





SPACE TOWER comes in all heights, widths and depths. In other words, it can be tailored to your personal storage space requirements.

SPACE STEP – Plinth solution

Nice and high

You have to use every inch of space in compact homes. SPACE STEP allows you to use the space right up to the ceiling. The new plinth solution gives users easy access to the top shelves of wall cabinets.



Nice and practical

You need the right furniture for customers who want to store lots of things. SPACE STEP not only allows you to use higher cabinets, but also creates extra storage space in the toe kick of base units. Two solutions rolled into one.









Sink cabinet – Don't waste an inch of space

Organise your under-sink space

The U-shaped pull-out puts the space to the left and right of the sink to best possible use. It's ideal for clearing away sponges, washing-up liquid and tabs. This pull-out is recommended for cabinet widths of 900 mm or more.

Extra storage space

An additional inner pull-out provides plenty of space for cleaning utensils such as sponges, cleaning cloths and bin liners.

Nice and clean

The full extension makes it easy to throw away waste, empty and clean waste bins. Practical inner dividing systems such as ORGA-LINE ensure that cleaning products are held securely.



Find out more about SPACE TWIN here: www.blum.com/spacetwin

SPACE TWIN – Narrow cabinets

A practical solution for small storage spaces

Narrow cabinets turn tiny kitchen spaces into valuable storage. Blum's SPACE TWIN with diagonally offset runners creates additional storage space – without compromising stability or quality of motion. This is the ideal place to keep narrow items such as bottles, chopping boards, spices and baking trays.



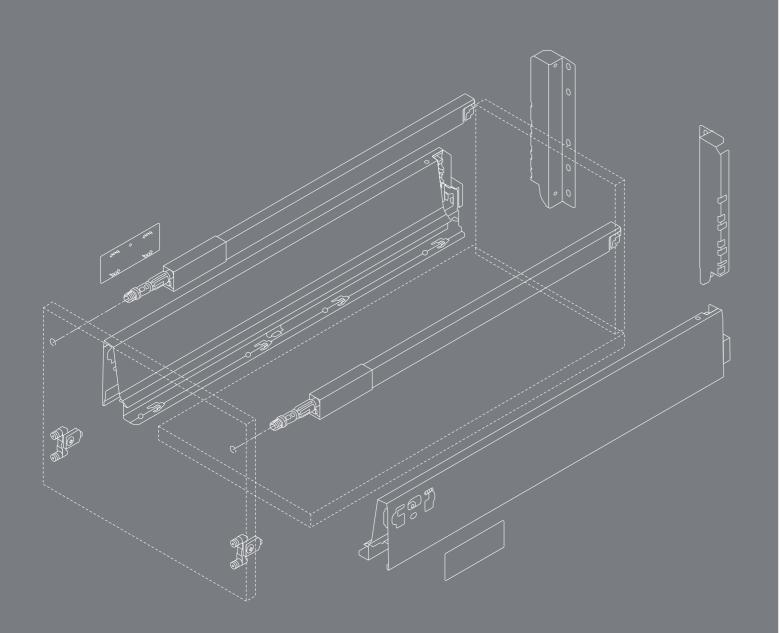







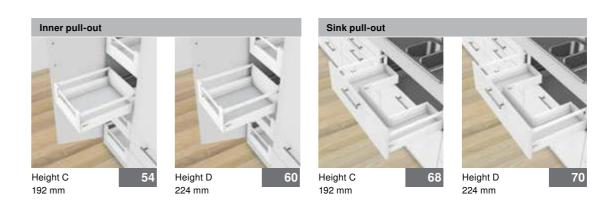
Ablum

Ordering and planning information









TIP-ON BLUMOTION	72
Cabinet profile fixing	78
Flexible gallery fixing	80
Front/base stabiliser	81
Assembly, adjustment and removal	83

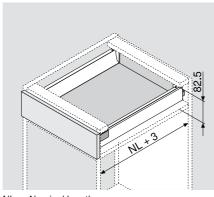
Colour	
SW	Silk white



Description

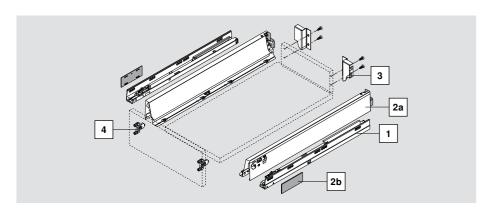
- Concealed, guided full extension
- Tool-free front assembly
- 2-dimensional front adjustment
- With integrated BLUMOTION, can be combined with SERVO-DRIVE or with TIP-ON BLUMOTION

Space requirement



NL Nominal length

Ordering information



1	Cabinet profiles left/right	
	Dynamic carrying capacity (kg)	BLUMOTION*
l de m	Nominal length (mm)	30 kg
	400	578.4001M
	450	578.4501M
	500	578.5001M
	550	578.5501M
*Suitable for SERVO-DRIVE and TIP-ON BLUMOTION		

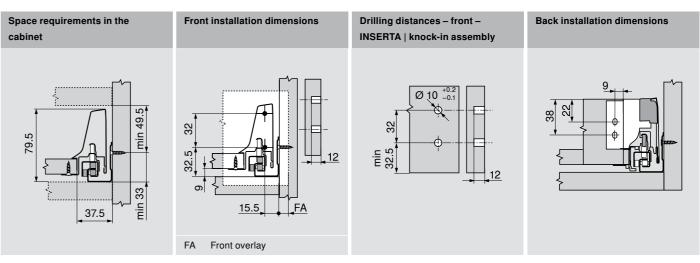
2	Drawer side set		
	Colour options	SW	
	NL (mm)	Steel	
	400 378N4002SA		
	450	378N4502SA	
	500	378N5002SA	
	550	378N5502SA	
Consisting of:			
2a	1 x drawer side left/right		
2b	2 x cover cap, stamped with Blum logo, custom printed from 1000 pcs		

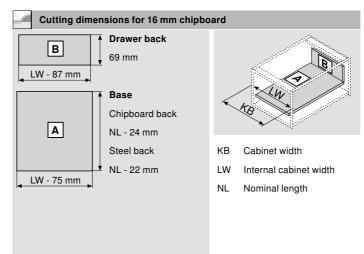
Ordering information

3	Back fixing left/right	
	Colour options	SW
		Steel
		Z30N000S.04

4	1	Front fixing bracket		
		INSERTA version	2x	ZSF.39A2
		Screw-on version	2x	ZSF.35A2

Planning



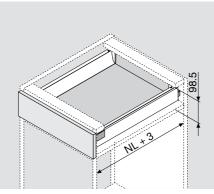




Description

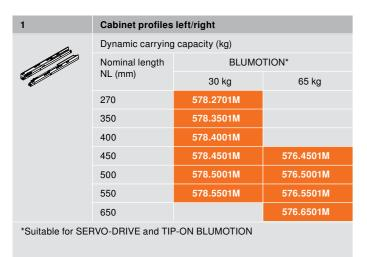
- Concealed, guided full extension
- Tool-free front assembly
- 2-dimensional front adjustment
- With integrated BLUMOTION, can be combined with SERVO-DRIVE or with TIP-ON BLUMOTION

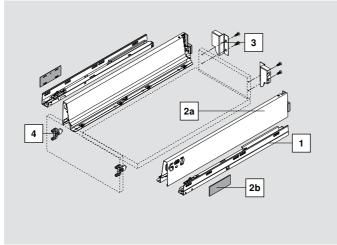
Space requirement



NL Nominal length

Ordering information





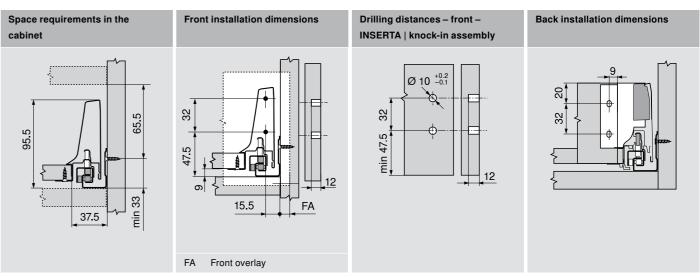
2	Drawer side set	
	Colour options	SW
	NL (mm)	Steel
	270	378M2702SA
	350	378M3502SA
	400	378M4002SA
	450	378M4502SA
	500	378M5002SA
	550	378M5502SA
	650	378M6502SA
Consisting of:		
2a	1 x drawer side left/right	
2b	2 x cover cap, stamped with Blum logo, custom printed from 1000 pcs	

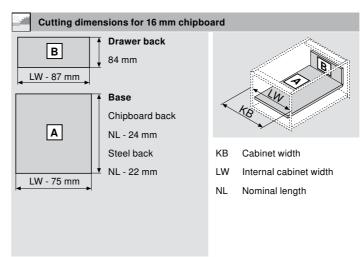
Ordering information

3	Back fixing left/right	
^ -	Colour options	SW
		Steel
W 0		Z30M000S.04
		Z30M000S.04

4	Front fixing bracket		
	INSERTA version	2x	ZSF.39A2
	Screw-on version	2x	ZSF.35A2

Planning



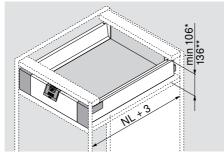




Description

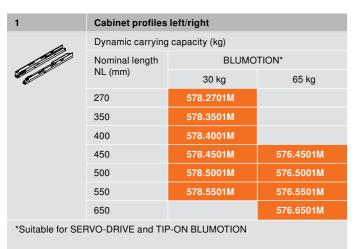
- Concealed, guided full extension
- Tool-free front assembly
- With integrated BLUMOTION, can be combined with SERVO-DRIVE or with TIP-ON BLUMOTION
- Inner drawers either with handle or handle and latch

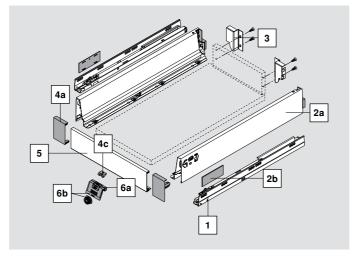
Space requirement



- NL Nominal length
- Min. space requirement for inner drawers with or without handles
- ** Inner drawers with easy access from above

Ordering information





2	Drawer side set		
	Colour options	SW	
	NL (mm)	Steel	
	270	378M2702SA	
	350	378M3502SA	
	400	378M4002SA	
	450	378M4502SA	
	500	378M5002SA	
	550	378M5502SA	
	650	378M6502SA	
Consisting of:	y of:		
2a	1 x drawer side left/right		
2b	2 x cover cap, stamped with Blum logo, custom printed from 1000 pcs		

Ordering information

3	Back fixing left/right	
Ŷħ	Colour options	SW
W	Steel	Z30M000S.04

4	Front fixing left/right	
	Colour options	SW
	Nylon	
		ZIF.71M0
Consisting of:		
4a	1 x front fixing left/right	
4c	1 x locking piece	


5	Front piece	
	Colour options	SW
	Aluminium	Z31L1036A
	For cutting to size	

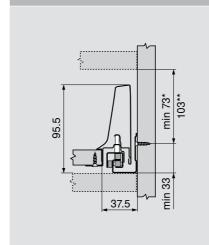
Handle

Colour options

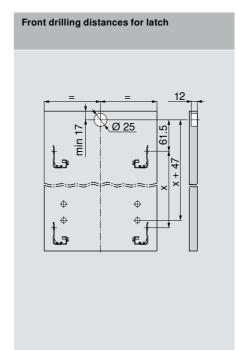
	Nylon		
4	ZIF.8	80M5	
6b	Handle		
	Colour options	SW	
	NI I		

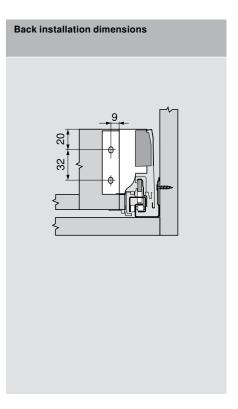
Planning

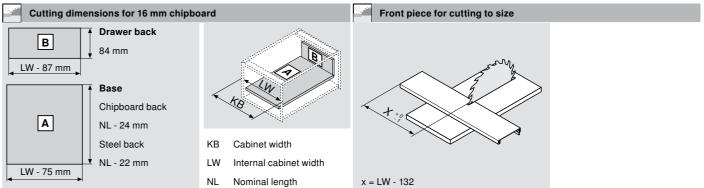




- Min. space requirement for inner drawers with or without handles
 Without a handle, opening is only possible from the bottom
- ** Inner drawers with easy access from above





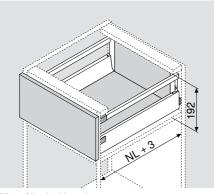




Description


- With single gallery
- Concealed, guided full extension
- Tool-free front assembly
- 3-dimensional front adjustment
- With integrated BLUMOTION, can be combined with SERVO-DRIVE or with TIP-ON BLUMOTION

Space requirement



NL Nominal length

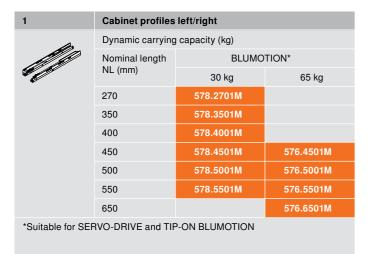
Ordering information

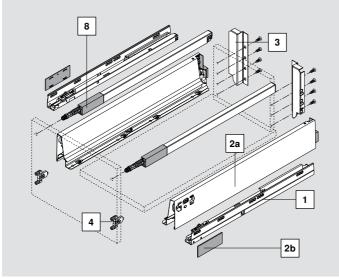


4	Front fixing bracket		
	INSERTA version	2x	ZSF.39A2
	Screw-on version	2x	ZSF.35A2
D B			

8	Gallery left/right	
	Colour options	SW
	NL (mm)	Steel
	270	ZRG.207RSIC
	350	ZRG.287RSIC
	400	ZRG.337RSIC
	450	ZRG.387RSIC
	500	ZRG.437RSIC
	550	ZRG.487RSIC
	650	ZRG.587RSIC

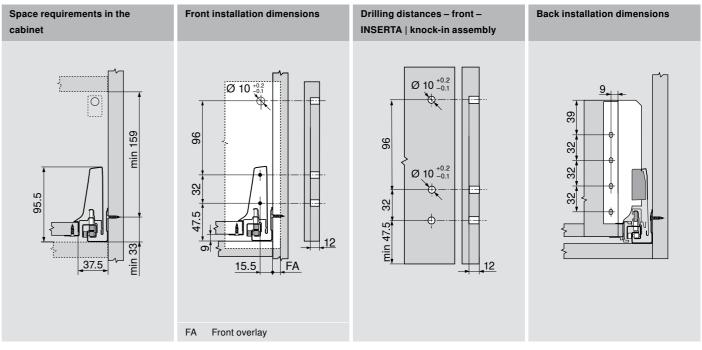
Ordering information

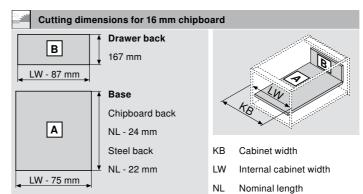




2	Drawer side set		
	Colour options	SW	
	NL (mm)	Steel	
	270	378M2702SA	
	350	378M3502SA	
	400	378M4002SA	
	450	378M4502SA	
	500	378M5002SA	
	550	378M5502SA	
	650 378M6502SA		
Consisting of:			
2a	1 x drawer side left/right		
2b	2 x cover cap, stamped with Blum logo, custom printed from 1000 pcs		

Planning





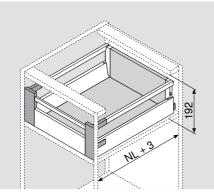
fblum

Product

Description

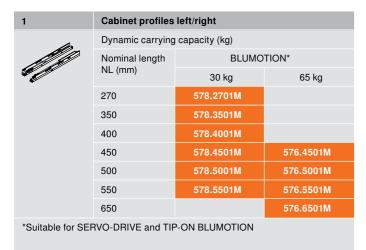
- With single gallery
- Concealed, guided full extension
- Tool-free front assembly
- 3-dimensional front adjustment
- With integrated BLUMOTION, can be combined with SERVO-DRIVE or with TIP-ON BLUMOTION

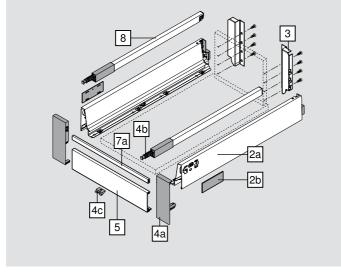
Space requirement



NL Nominal length

Ordering information





2	Drawer side set		
	Colour options	SW	
	NL (mm)	Steel	
	270	378M2702SA	
	350	378M3502SA	
	400	378M4002SA	
	450	378M4502SA	
	500	378M5002SA	
	550	378M5502SA	
	650	378M6502SA	
Consisting of:			
2a	1 x drawer side left/right		
2b	2 x cover cap, stamped with Blum logo, custom printed from 1000 pcs		

Ordering information

3	Back fixing left/right	
m k	Colour options	SW
	Steel	Z30.C000S

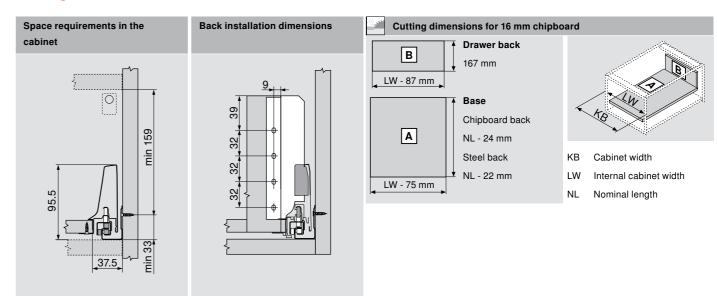
4	Front fixing left/right	
	Colour options	SW
	Nylon	
% /		ZIF.74C0
Consisting of:		
4a	1 x front fixing left/right	
4b	2 x gallery head	
4c	1 x locking piece	

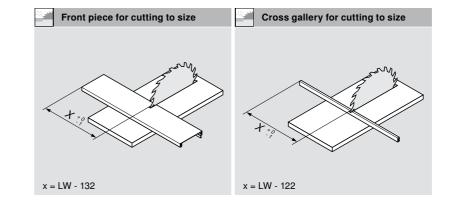
5	Front piece	
	Colour options	SW
	Aluminium	Z31L1036A
→	For cutting to size	

7a	Cross gallery	
	Colour options	SW
	Aluminium	ZRG.1046Z
For cutting to size		

8	Gallery left/right	
	Colour options	SW
	NL (mm)	Steel
	270	ZRG.207RSIC
	350	ZRG.287RSIC
	400	ZRG.337RSIC
	450	ZRG.387RSIC
	500	ZRG.437RSIC
	550	ZRG.487RSIC
	650	ZRG.587RSIC

Planning





ıblum

High fronted pull-out with aluminium frame

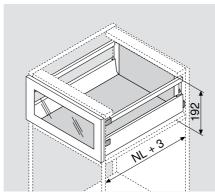
Product



Description

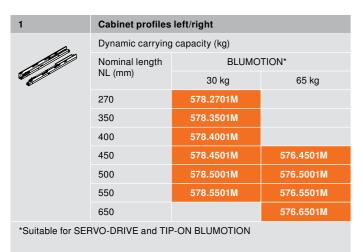
- With single gallery
- Concealed, guided full extension
- Tool-free front assembly
- 3-dimensional front adjustment
- With integrated BLUMOTION, can be combined with SERVO-DRIVE or with TIP-ON BLUMOTION

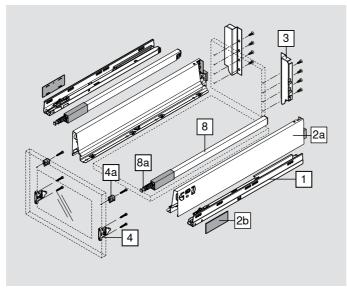
Space requirement



NL Nominal length

Ordering information





2	Drawer side set		
	Colour options	SW	
	NL (mm)	Steel	
	270	378M2702SA	
	350	378M3502SA	
	400	378M4002SA	
	450	378M4502SA	
	500	378M5002SA	
	550	378M5502SA	
	650	378M6502SA	
Consisting of:			
2a	1 x drawer side left/right		
2b	2 x cover cap, stamped with Blum logo, custom printed from 1000 pcs		

High fronted pull-out with aluminium frame

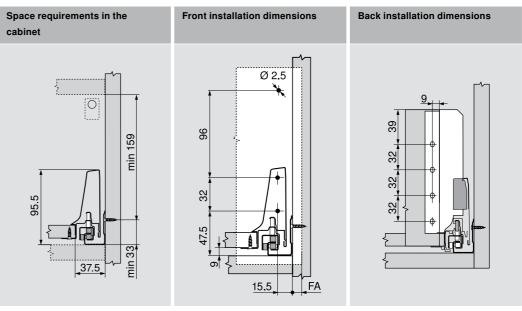
Ordering information

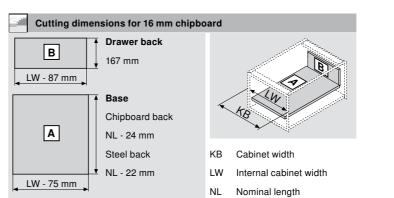


8	Gallery left/right	
a	Colour options	SW
	NL (mm)	Steel
	270	ZRG.207RSIC
	350	ZRG.287RSIC
	400	ZRG.337RSIC
	450	ZRG.387RSIC
	500	ZRG.437RSIC
	550	ZRG.487RSIC
	650	ZRG.587RSIC

8a	Gallery head	
	Colour options	Natural
	2 x nylon	
Ť	ZRG.000R5	F

Planning





îblum

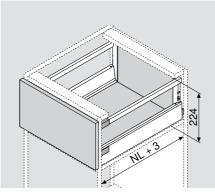
Product



Description

- With single gallery
- Concealed, guided full extension
- Tool-free front assembly
- 3-dimensional front adjustment
- With integrated BLUMOTION, can be combined with SERVO-DRIVE or with TIP-ON BLUMOTION

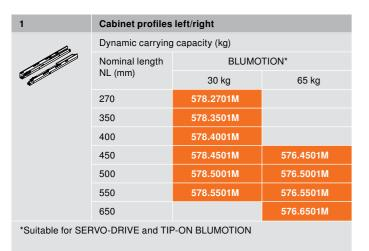
Space requirement

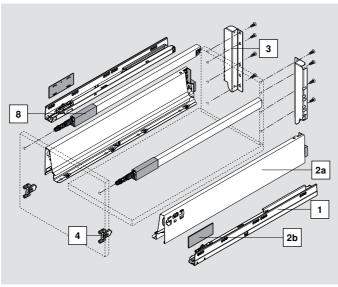


NL Nominal length

Ordering information

54





2	Drawer side set		
	Colour options	SW	
	NL (mm)	Steel	
	270	378M2702SA	
	350	378M3502SA	
	400	378M4002SA	
	450	378M4502SA	
	500	378M5002SA	
	550	378M5502SA	
	650	378M6502SA	
Consisting of:			
2a	1 x drawer side left/right		
2b	2 x cover cap, stamped with Blum logo, custom printed from 1000 pcs		

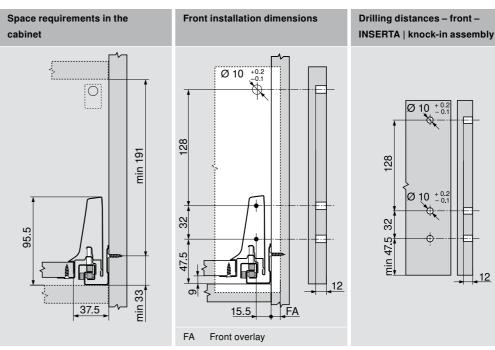
Ordering information

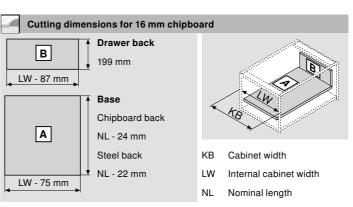
3	Back fixing left/right	
	Colour options	SW
	Steel	Z30D000SL
W		

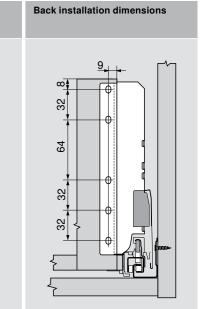
4	Front fixing bracket		
80×2>	INSERTA version	2x	ZSF.39A2
	Screw-on version	2x	ZSF.35A2
ONE			


8	Gallery left/right	
	Colour options	SW
	NL (mm)	Steel
	270	ZRG.207RSIC
	350	ZRG.287RSIC
	400	ZRG.337RSIC
	450	ZRG.387RSIC
	500	ZRG.437RSIC
	550	ZRG.487RSIC
	650	ZRG.587RSIC

Planning





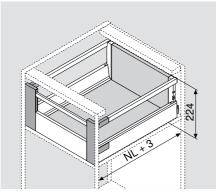




Description

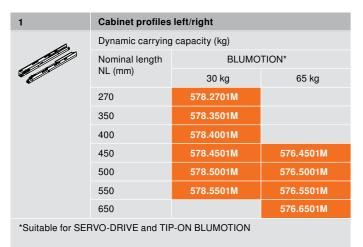
- With single gallery
- Concealed, guided full extension
- Tool-free front assembly
- 3-dimensional front adjustment
- With integrated BLUMOTION, can be combined with SERVO-DRIVE or with TIP-ON BLUMOTION

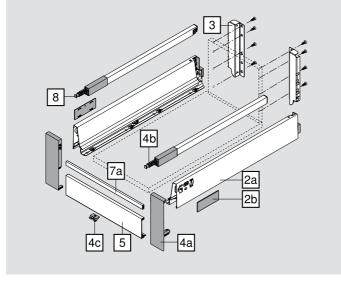
Space requirement



NL Nominal length

Ordering information





2	Drawer side set	
	Colour options	SW
	NL (mm)	Steel
	270	378M2702SA
	350	378M3502SA
	400	378M4002SA
	450	378M4502SA
	500	378M5002SA
	550	378M5502SA
	650	378M6502SA
Consisting of:		
2a	1 x drawer side left/right	
2b	2 x cover cap, stamped with Blum logo, custom printed from 1000 pcs	

Ordering information

3	Back fixing left/right	
	Colour options	SW
	Steel	Z30D000SL

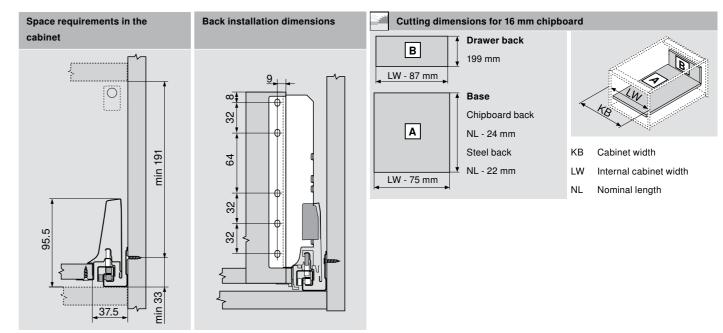
4	Front fixing left/right	
	Colour options	SW
	Nylon	
400		ZIF.74D0
Consisting of:		
4a	1 x front fixing left/right	
4b	2 x gallery head	
4c	1 x locking piece	

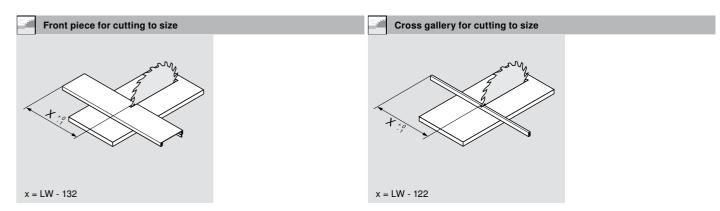
5	Front piece	
	Colour options	SW
	Aluminium	Z31L1036A
	For cutting to size	

7a Cross gallery Colour options SW Aluminium ZRG.1046Z For cutting to size

8	Gallery left/right	
	Colour options	SW
	NL (mm)	Steel
	270	ZRG.207RSIC
	350	ZRG.287RSIC
	400	ZRG.337RSIC
	450	ZRG.387RSIC
	500	ZRG.437RSIC
	550	ZRG.487RSIC
	650	ZRG.587RSIC

Planning





Ablum

High fronted pull-out with aluminium frame

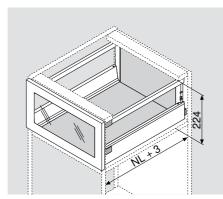
Product



Description

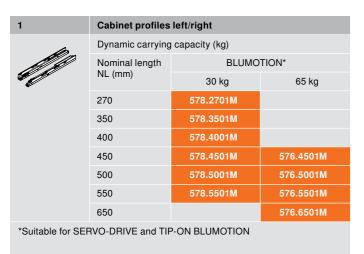
- With single gallery
- Concealed, guided full extension
- Tool-free front assembly
- 3-dimensional front adjustment
- With integrated BLUMOTION, can be combined with SERVO-DRIVE or with TIP-ON BLUMOTION

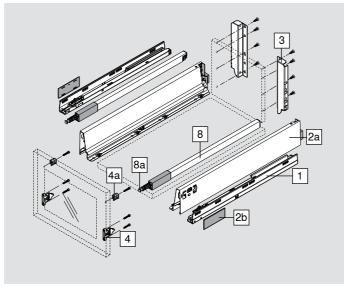
Space requirement



NL Nominal length

Ordering information

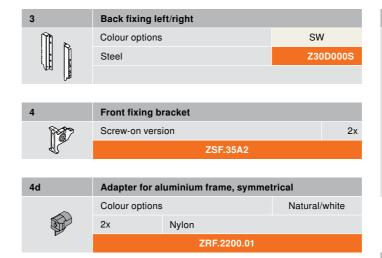




2	Drawer side set	
	Colour options	SW
	NL (mm)	Steel
	270	378M2702SA
	350	378M3502SA
	400	378M4002SA
	450	378M4502SA
	500	378M5002SA
	550	378M5502SA
	650	378M6502SA
Consisting of:		
2a	1 x drawer side left/right	
2b	2 x cover cap, stamped with Blum logo, custom printed from 1000 pcs	3

High fronted pull-out with aluminium frame

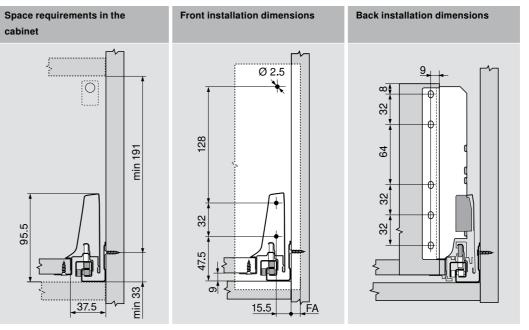
Ordering information

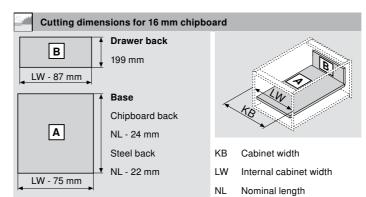


8	Gallery left/right	
	Colour options	SW
	NL (mm)	Steel
	270	ZRG.207RSIC
	350	ZRG.287RSIC
	400	ZRG.337RSIC
	450	ZRG.387RSIC
	500	ZRG.437RSIC
	550	ZRG.487RSIC
	650	ZRG.587RSIC

8a	Gallery head	
	Colour options	Natural
	2 x nylon	
	ZRG.000R5	F

Planning



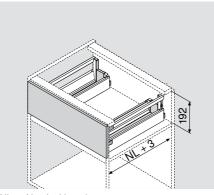




Description

- Can be implemented with standard components
- With single gallery
- Concealed, guided full extension
- Tool-free front assembly
- 3-dimensional front adjustment
- With integrated BLUMOTION, can be combined with SERVO-DRIVE or with TIP-ON BLUMOTION

Space requirement



NL Nominal length

Ordering information

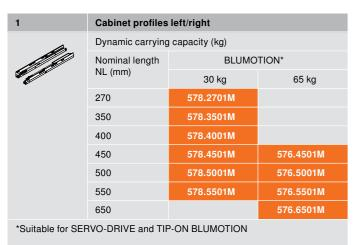


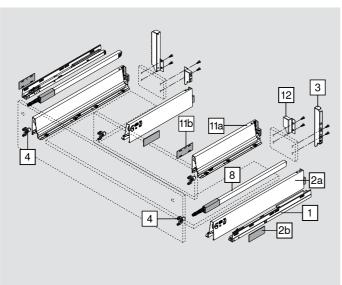
11a	Inner drawer side set	
	Colour options	SW
	NL (mm)	Steel
Po	270	378M270SA
	350	378M350SA
	400	378M400SA
	450	378M450SA
	500	378M500SA
Consisting of:		

2a 1 x drawer side left/right 2 x cover cap, stamped with Blum logo, custom printed from 1000 pcs

For effective use of storage space, we recommend: Nominal length NL of outer drawer side (no 2) - nominal length NL of inner drawer side (no 11) = min. 150 mm

Ordering information

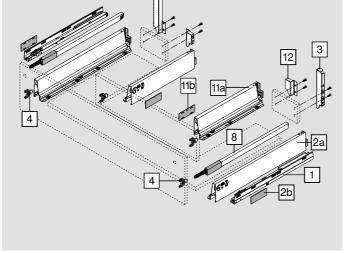




2	Outer drawer side set		
	Colour options	SW	
	NL (mm)	Steel	
	450	378M4502SA	
	500	378M5002SA	
	550	378M5502SA	
	650	378M6502SA	
Consisting of:	Consisting of:		
2a	1 x drawer side left/right		
2b	2 x cover cap, stamped with Blum logo, custom printed from 1000 pcs		

3	Back fixing left/right	
	Colour options	SW
	Steel	Z30C000S

60



12	Back fixing left/right	
	Colour options	SW
	Steel	
W	Z30M000S.04	

4x

4x

ZSF.39A2 ZSF.35A2

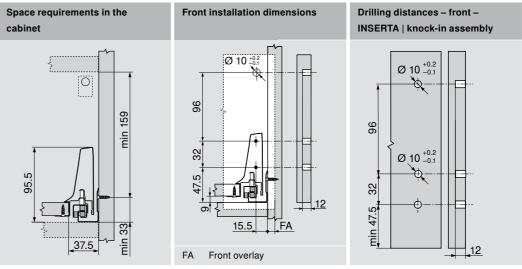
Front fixing bracket

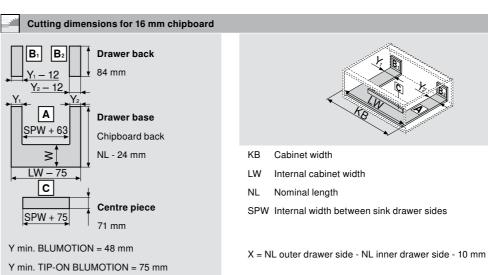
INSERTA version

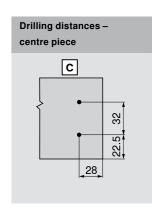
Screw-on version

Front/base stabiliser	
Stabilises wide and high fronts. Reinforces the connection between the drawer side and the front.	
Z96.10E1	
Planning	81

Planning







61

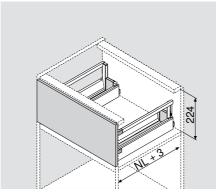
Y max. = 225 mm



Description

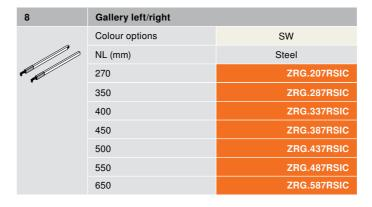
- With single gallery
- Concealed, guided full extension
- Tool-free front assembly
- 3-dimensional front adjustment
- With integrated BLUMOTION, can be combined with SERVO-DRIVE or with TIP-ON BLUMOTION

Space requirement



NL Nominal length

Ordering information

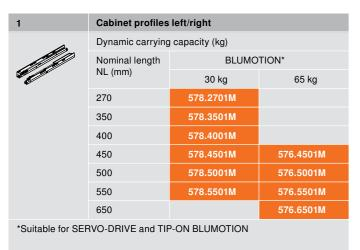


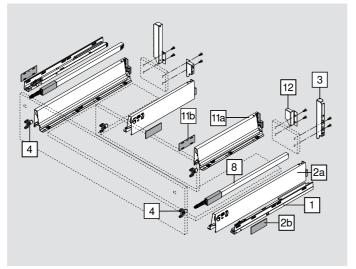
11a	Inner drawer side set	
	Colour options	SW
	NL (mm)	Steel
	270	378M270SA
	350	378M350SA
	400	378M400SA
	450	378M450SA
	500	378M500SA
Consisting of:		
2a	1 x drawer side left/right	

For effective use of storage space, we recommend: Nominal length NL of outer drawer side (no 2) - nominal length NL of inner drawer side (no 11) = min. 150 mm

2 x cover cap, stamped with Blum logo, custom printed from 1000 pcs

Ordering information





2	Outer drawer side set	
	Colour options	SW
	NL (mm)	Steel
a l	450	378M4502SA
	500	378M5002SA
	550	378M5502SA
	650	378M6502SA
Consisting of:		
2a	1 x drawer side left/right	
2b	2 x cover cap, stamped with Blum logo custom printed from 1000 pcs	,

3	Back fixing left/right	
a ff	Colour options	SW
	Steel	Z30D000SL
W		

	INSERTA version	4x	ZSF.39A2
	Screw-on version	4x	ZSF.35A2
12	Back fixing left/right		
	Colour options		SW

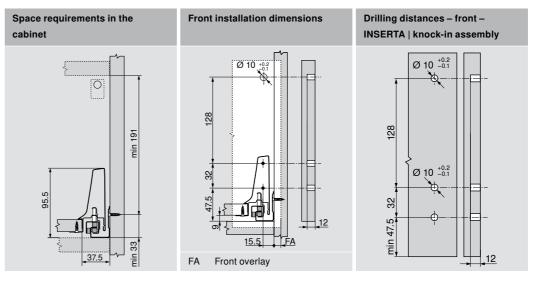
Front fixing bracket

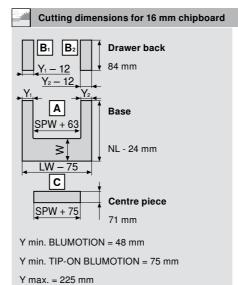
Steel

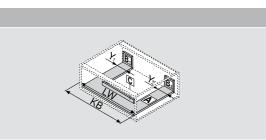
	Front/base stabiliser			
	Stabilises wide and high fronts. Reinforces the connection between the drawer side and the front.			
•	Z96.10E1			
	Planning 81			

Z30M000S.04

Planning







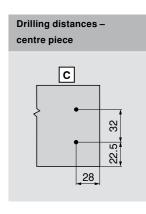
KB Cabinet width

LW Internal cabinet width

NL Nominal length

SPW Internal width between sink drawer sides

X = NL outer drawer side - NL inner drawer side - 10 mm



Order information for Industrial packaging

	Cabinet profiles left/right			
la de	Nominal length NL (mm)	BLUMOTION*		
		30 kg	65 kg	
	400	578.4001M		
	450	578.4501 M		
	500	578.5001M	576.5001M	
	550	578.5501 M	576.5501M	
*Suitable for SERVO-DRIVE and TIP-ON BLUMOTION				


	M height drawer sides	
A	Colour options	SW
	NL (mm)	Steel
4	400	378M4002SA
	450	378M4502SA
	500	378M5002SA
	550	378M5502SA

	Back fixing brackets M height	
Ph	Colour options	SW
W Pa	Steel	Z30M000S.04
l,#		

	Back fixing brackets C height	
m .	Colour options	SW
	Steel	Z30C000S
W		

	Back fixing brackets D height	
n fi	Colour options	SW
	Steel	Z30D000SL
W		

	TANDEMBOX antaro gallery rails		
	Colour options	SW	
	NL (mm)	Steel	
ALL	400	ZRG.337RSIC	
	450	ZRG.387RSIC	
	500	ZRG.437RSIC	

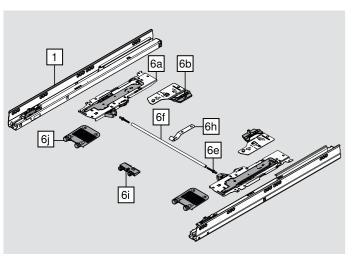


TIP-ON BLUMOTION

TANDEMBOX TIP-ON BLUMOTION cabinet profile



- TIP-ON mechanical opening support system combined with BLUMOTION for soft and effortless closing
- Front gap 2.5 mm
- Four-dimensional front adjustment
- Extensive trigger range
- Synchronised feather-light glide
- Synchronisation for internal cabinet widths (LW) of 238 mm or more



1	Cabinet profiles left/right		
4	For TIP-ON BLUMOTION		
	Nominal length (mm)	30 kg	65 kg
	270	578.2701M	
	350	578.3501M	
	400	578.4001M	
	450	578.4501M	576.4501M
	500	578.5001M	576.5001M
	550	578.5501M	576.5501M
	650		576.6501M

TIP-ON BLUMOTION

Ordering information

6		TIP-ON BLUMOTION set				
		NL (mm)	Unit	Cabinet profile (kg)	Weight ¹ (kg)	
Į.	•	270-300	S0	30	≤ 10	T60B3030
		270-300	S1	30	> 10–20	T60B3130
«		350-600	L1	30	≤ 20 ²	T60B3330
		350-600	L3	30	15-40 ²	T60B3530
		450-650	L5	65	35–65 ³	T60B3560
Consis	ting of:					
6a	1x	TIP-ON BLUMOTION unit left/right				
6b	1x	TIP-ON	BLUMOT	TON latch le	ft/right	
6e	2x	TIP-ON	TIP-ON BLUMOTION synchronisation adapter		apter	
	1		Recommended weight ranges (total weight of the pull-out) for an optimum opening and closing function			
	2		Can only be combined with a 30 kg cabinet profile			
	3		endation: (kg cabine	Only use in co	mbination	

TIP-ON BLUMOTION synchronisation linkage				
Version Colour				
Round	Grey	T60.1125W		
In combination with 6e 2 x T60.000D				
al cabinet width LW 1370) mm			
Note				
Blum recommends the use of synchronisation				
Cutting Internal cabinet width LW - 240 mm				
	Version Round 6e 2 x T60.000D al cabinet width LW 1370 the use of synchronisatio	Version Colour Round Grey 6e 2 x T60.000D al cabinet width LW 1370 mm the use of synchronisation		

Accessories

6e	TIP-ON BLUMOTION synchronisation adapter		
	Version	Colour	
	Symmetrical	R7035	T60.000D
Internal cabinet width LW ≥ 287 mm			

6h	TIP-ON BLUMOTION synchronisation linkage fixing			
	Cabinet width KB (mm)	Material		
	≥ 750	Steel	Т60В000Н	
For pull-outs over a cabinet base or cross member				
Prevents the TIP-ON BLUMOTION synchronisation linkage from sagging				

6i	Base support bracket		
	Cabinet width KB (mm)	Colour	
	≥ 750	RAL 7037	Z96.2011
For pull-outs over a cabinet base or cross member			
Prevents the TIP-ON BLUMOTION synchronisation linkage from sagging			

6j	Front/base stabiliser			
	Material	Colour		
	Nylon	R7037	2x	Z96.10E1

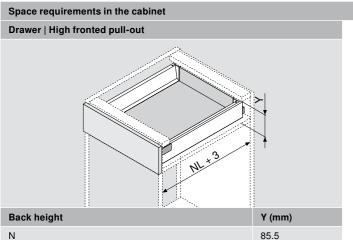
-	TIP-ON BLUMOTION checking/setting template		
	Front gap FS (mm)	Colour	
	2.5	Orange	65.5627

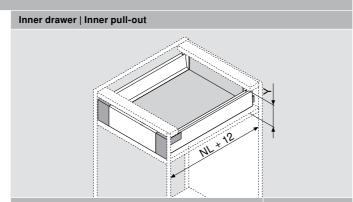
Ablum

TIP-ON BLUMOTION

С

D





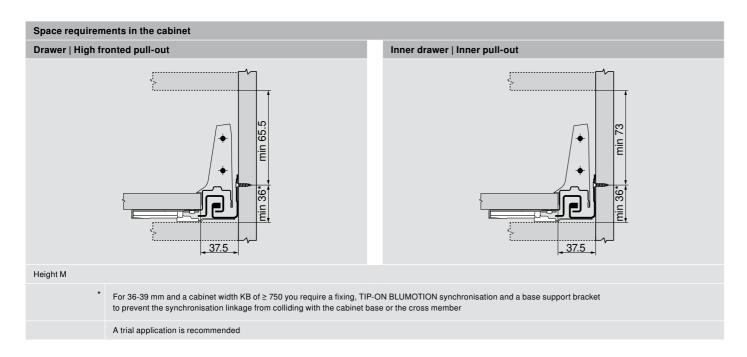
	1.5	1 52*	N. 11	
Back height				Y (mm)
М				109
С				195
D				227

NL Nominal length NL Nominal length

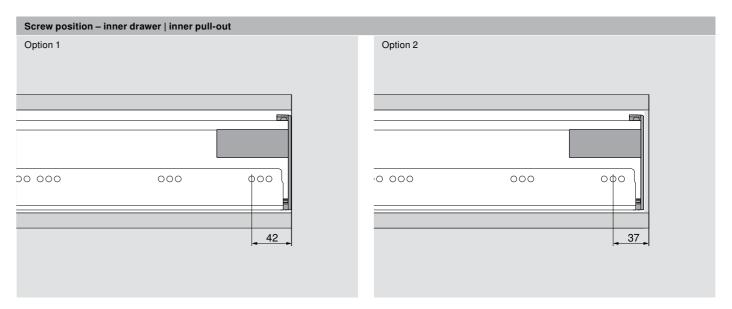
101.5 161

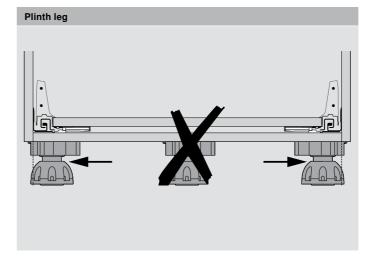
195

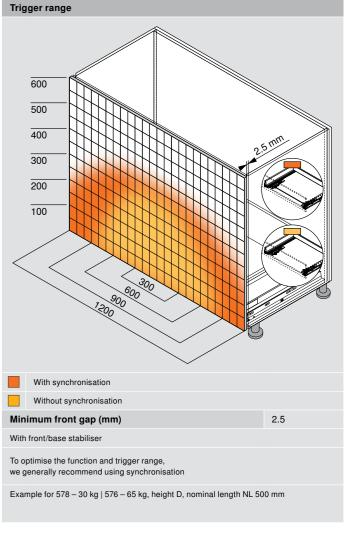
227



TIP-ON BLUMOTION








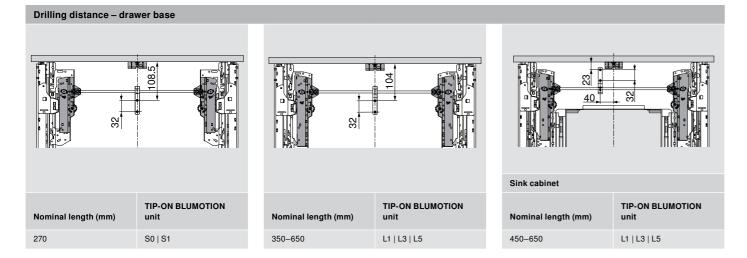
TIP-ON BLUMOTION

TIP-ON BLUMOTION synchronisation linkage fixing

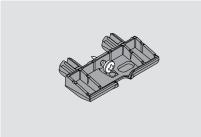


- Prevents the TIP-ON BLUMOTION synchronisation linkage from sagging
- For pull-outs over a cabinet base or cross member
- Required for cabinet widths
 KB of ≥ 750 mm
- Material: Steel



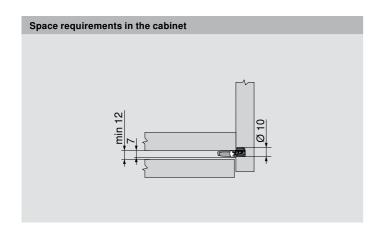


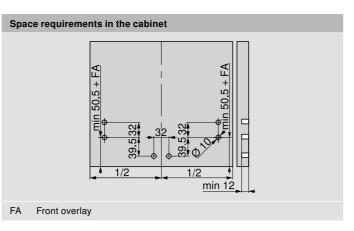
Base support bracket



- For supporting the pull-out base
- For pull-outs over a cabinet base or cross member
- Required for cabinet widths
 KB of ≥ 750 mm
- Material: Nylon

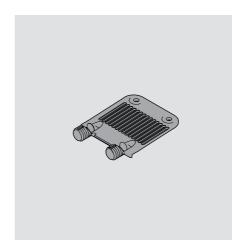
Ordering information		
Base support bracket		
Cabinet width KB (mm)	Colour	
≥ 750	R7037 dust grey	
	Z96.2011	





TIP-ON BLUMOTION

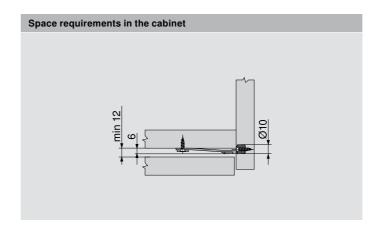
Front/base stabiliser

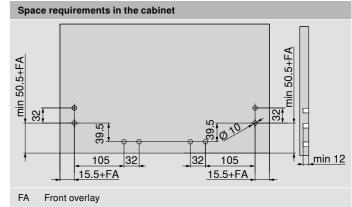


- For stabilising high fronts
- For supporting wide drawer bases
- Recommendation:
 Front height FH < 300 mm:
 Cabinet width KB > 900 mm: 1 pc
 Front height FH ≥ 300 mm:
 Cabinet width KB < 450 mm: 1 pc
 Cabinet width KB ≥ 450 mm: 2 pcs

Ordering information		
Front/base stabiliser		
Fixing method	Colour	
EXPANDO	R7037 dust grey	
	Z96.10E1	

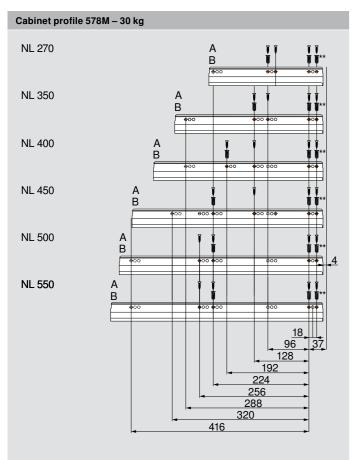
Planning

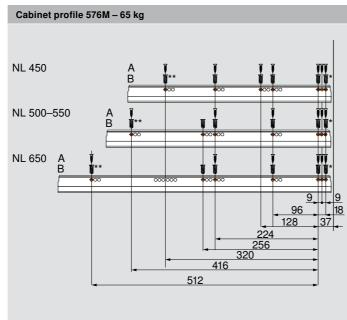




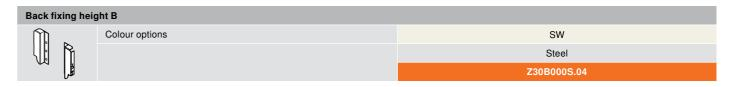
Cabinet profile

Cabinet profile fixing

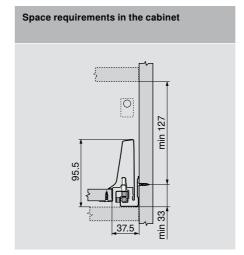


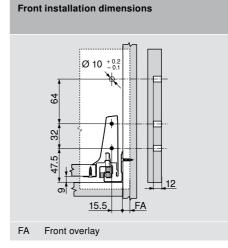


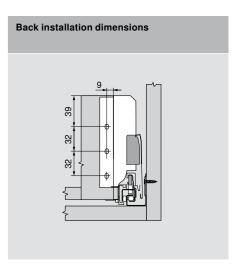
Ordering information



Planning







A Chipboard screw Ø 4 x 15 mm

B System screw part no. 661.1450.HG

* Can be replaced with A

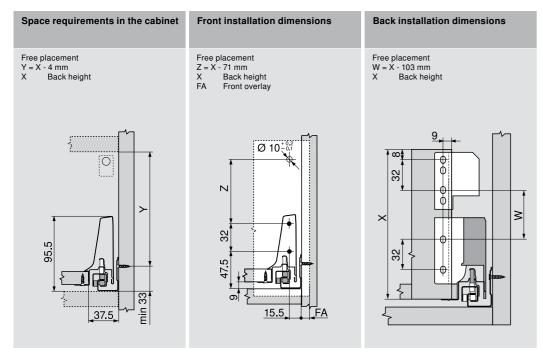
** Optional for greater stability
Can be replaced with A

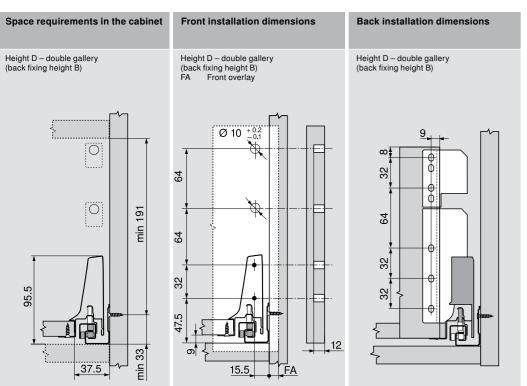
Flexible gallery fixing

Accessories – Flexible gallery fixing

	Flexible gallery fixing		
Colour	Colour options	SW	
		Steel	
		ZRR.5200	

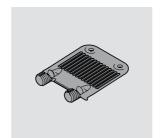
Planning





Front/base stabiliser

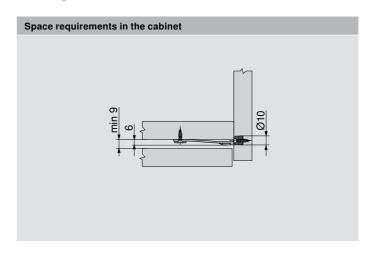
Front/base stabiliser

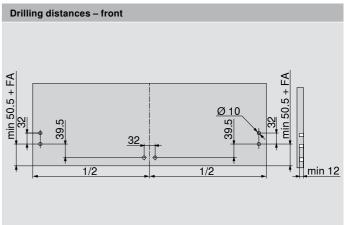


Ordering information		
Front/base stabiliser		
Fixing method	Colour	
EXPANDO	R7037 dust grey	
	Z96.10E1	

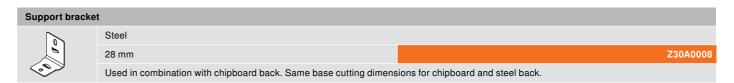
- For stabilising high fronts
- For supporting wide drawer bases
- Recommendation:
 Front height FH < 300 mm:
 Cabinet width KB > 900 mm: 1 pc
 Front height FH ≥ 300 mm:
 Cabinet width KB < 450 mm: 1 pc
 Cabinet width KB ≥ 450 mm: 2 pcs
 Cabinet width KB > 900 mm: 3 pcs

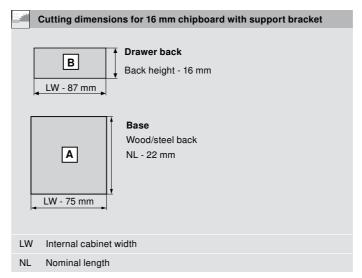
Planning

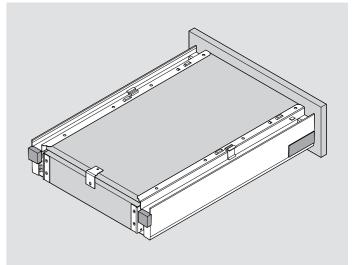




Support bracket







75





Quality of living

We would like you to enjoy greater convenience and functionality when using furniture.



Product range

Everything from a single source: our wide range of products allows you to keep up with today's and tomorrow's trends.



Inspiration

We monitor global trends and strive to create the solutions of tomorrow. We like to share our insights with you.



Innovation

We stay in motion. Curiosity and pioneering spirit drive us to develop new products and services for you.



Services

We support your daily operations with customised services tailored to your processes.



Quality

We continuously strive to improve our products, services and ourselves.



Trust

We take responsibility for partnerships, our employees, society and the environment.

Julius Blum started our journey in 1952 with horseshoe studs. Today we supply innovative fittings to customers in over 120 countries. Houzz Pro:
Blum Australia

Instagram:
@blumaustralia, #blumaustralia

f Facebook:
facebook.com/blumaustralia

Android App on Google Play: Easy Assembly App

Available on the App Store: Easy Assembly App

Tag Us: #blumaustralia

Blum Showrooms Sydney (Head Office)

10 Blackbird Close Len Waters Estate NSW 2170 Ph: 02 9612 5400

Adelaide

179 Railway Terrace Mile End SA 5031 Ph: 08 8118 6070

Brisbane

6/39-45 Compton Road Underwood QLD 4119 Ph: 07 3135 9490

Melbourne

245 Ferntree Gully Road Mount Waverley VIC 3149 Ph: 03 9982 1720

Perth

3/425 Scarborough Beach Road Osborne Park WA 6017 Ph: 08 6467 0110

Blum Australia Pty Ltd

PO BOX 1615 Green Valley, NSW, 2168 Australia Toll Free: 1800 179 186 E-mail: info.au@blum.com

blum.com







